

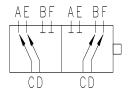
Phone: 320-743-2276

Email: <u>CustomerService@Doering.com</u>

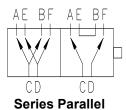
Web: www.doering.com

DS- Double Selector Hydraulic Valve 6 Way

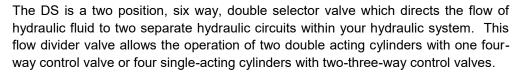
Functional Symbol:



Standard



Description:



Operation:

The Metro DS two position flow diverter valve is of the open-crossover type. When the spool is moved and one pair of outlet ports start to close, the other pair of outlet ports start to open.

Installation Examples:

Hydraulic Circuit- Selector Valve w Optional Float Spool

Hydraulic Circuit- Double Selector w Power Beyond Directional

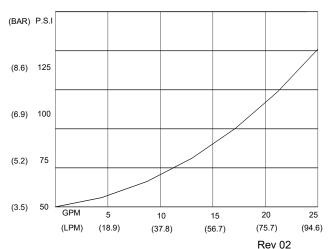
Features:

- Easy to Mount
- · Chrome Plated Spool, for long lasting life
- · High-Tensile Cast Iron Body
- Knob/ handle options

Specification:

Flow	Pressure	Temperature	
Capacity	Rating	Range	Weight
20 GPM	3000 PSI	Nitrile (Buna N)	4 lbs 4 oz
75 (L/MIN)	(207 Bar)	-22° to + 194° F	(1.92 kg)
		-30° to + 90° C	
		Fluorocarbon (Viton)	
		-29° to + 437° F	
		-34° to + 225° C	

Pressure Drop Characteristics:





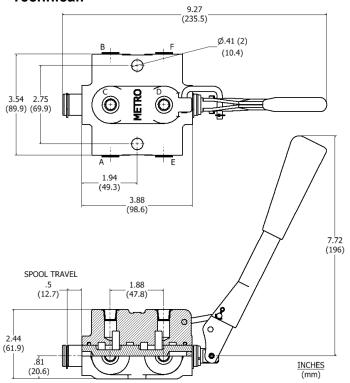
Phone: 320-743-2276

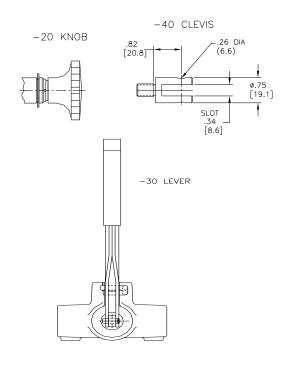
Email: CustomerService@Doering.com

Web: www.doering.com

DS- Double Selector Hydraulic Valve 6 Way

Technical:





Ordering Instructions:

